
Product Information



X56 Series Photometric Detectors



english deutsch español portuguese 中文 français





For over 30 years, optek has focused on measuring process liquids through their interaction with light in facilities all over the world. Although global, optek remains a family owned company with a team of more than 100 qualified, customer-driven professionals.

Our confidence is born from experience. With the expertise of more than 30,000 installations worldwide, our value to the customer resides in providing a superior product that pays back. High quality materials withstand the toughest process conditions including aggressive media, high temperature, and

high pressure applications. Cleanability is ensured using high quality wetted materials, superior design, as well as sapphire optical windows.

As a global partner to various industries, optek offers the most advanced technologies including superior signal amplification, inline calibration support, PROFIBUS® PA, FOUNDATION™ Fieldbus and multilingual user interfaces for easy onsite operations.

Our support ensures long term satisfaction with programs such as "Speed-Parts" and "SwapRepair" to provide our customers sustainable operations and minimized downtime at the lowest cost of ownership.

Conformity to international (ISO 9001), industry-specific (FM/ATEX approval) or company standards is easily achieved with optek. Wherever process composition is controlled, the name optek has become synonymous with world-class products and support.

Optimize your process with optek inline control.



Content 156/556 - converters 03 156/556 - technical data 05 Turbidity sensor - TF56-N 06 07 Technical data - TF56-N VIS/NIR absorption sensor AF56 08 Technical data - AF56 09 VIS/NIR absorption probe sensor AS56 10 11 Technical data - AS56 optek - worldwide contact 12



156/556 - Converters | 03



Converters 156 and 556

The 156 and 556 converter provide continuous inline, real-time measurement and control of concentrations, color changes or turbidity in a variety of industrial processes.

With four fixed measuring ranges and one variable measuring range, the converters can be set to match your specific process parameters.

The 3-digit LED indicator displays the percentage of the selected measuring range. Two independent set points and one mA output are provided for alarms and real-time process monitoring when wired to the plant's process control system. An additional failsafe relay output is built in for remote sensing of lamp or power failure.


Combined with a precision sensor, the converters are cost-effective measuring systems that provide reliable measurements throughout your process.

Converter	556	156
Turbidity sensors	TF56-N	AF56-N AS56-N
Color sensors	n/a	AF56-F AS56-F
Measuring principle	dual channel scattering of light (11°)	single channel absorption of light
Measuring ranges	TF56-N: 0 - 25 to 500 ppm (DE) 0 - 10 to 200 FTU 0 - 2.5 to 50 EBC	AF56-N: 0 - 0.5 to 4 CU AS56-N: 0 - 0.5 to 4 CU AF56-F: 0 - 0.5 to 2 CU AS56-F: 0 - 0.5 to 1.5 CU

04 **156/556 - Converters**

- Inline real-time process monitoring
- 3-digit LED display
- 0/4-20 mA-output
- 2 independent alarm setpoints
- Reliable cost effective measurements
- Compact dimensions

Back



- 1. Potentiometer for lamp voltage
- 2. Lamp output (only for optek sensors)
- 3. mA output (4-20mA)
- 4. Relay output 1
- 5. Relay output 2
- 6. Relay output 3
- 7. Power switch
- 8. Selector switch for voltage
- 9. Power supply (fixed)
- 10. Fuse 1
- 11. Fuse 2
- 12. Detector input (only for optek sensors)

Front



- 13. LED (red), power indication
- 14. LED (red), lamp failure indication
- 15. Digital read-out, LED display, 3 digits
- 16. 5 LEDs (yellow), indication of set measuring range
- 17. DIP switch (RANGE1-10) for measuring range setting
- 18. Potentiometer (VAR) for setting the variable measuring range
- 19. Potentiometer (ZERO) zero point setting
- 20. DIP switch (DISP 5-6) for setting digital read-out 1
- 21. Potentiometer for setting digital read-out 1
- 22. LED (green), zero point indication
- 23. Encoding button for setting alarm 2
- 24. LED (red), switch indicator for alarm 2
- 25. Encoding button for setting alarm 1
- 26. LED (red), switch indicator for alarm 1



156/556 - Technical Data ■ 05

Technical Data	156 Converter	556 Converter	
Housing	19"-version for mounting in control cabinets 3 U / 21 HP - dimensions: W 106.3 mm (4.19 in.) H 128.4 mm (5.06 in.) D 208 mm (8.19 in.) - material: aluminium / diverse plastics - protection: front IP40 / rear IP20 (mains supply secured against accidental touching)		
Display	1 digital display, 3 digits, LED, height 7 mm	1 digital display, 3 digits, LED, height 7 mm	
Operation	dip switches, potentiometer, coding switch	dip switches, potentiometer, coding switch	
LED	1 LED (red): power on 1 LED (green): zero 5 LED (yellow): measuring ranges 2 LED (red): alarm I and II 1 LED (red): lamp or system failure		
Sensor-inputs	1 for optek photometric sensor AF56 or AS56	1 for optek photometric sensor TF56	
Sensor lamp-outputs	1 lamp supply for optek photometric sensor 4.8 -7.0V [DC .	
mA-outputs	1 x 4 - 20 mA (functionally galvanically isolated) - accuracy: < 1 % - load: < 500 Ohm		
Relay-outputs	2 independently adjustable SPDT contacts 0 - 250 V AC, 0 - 300 V DC, 0 - 8 A (refer to load limit curve relay outputs in the manual) - for alarm I and II		
Failsafe-output	1 SPDT contact to alarm in case of lamp or system failure (active) 0 - 250 V AC, 0 - 300 V DC, 0 - 8 A (refer to load limit curve relay outputs in the manual)		
Cable lengths (sensor)	2, 3, 5, 10, 15, 20, 30 100 m (7, 10, 16, 33, 49, 66, 98328 ft) sensor AS56: max 50 m		
Power supply (fixed)	115 / 230 V AC, selectable (93.5 - 132 / 187 - 264 V AC, 47 - 64 Hz) or 24 V AC / DC (AC: 20.4 - 26.4 V AC, 47 - 64 Hz; DC: 20.4 - 28.8 V DC) - power consumption: < 30 VA		
Ambient conditions	temperature during operation (no direct sunlight): $ \begin{array}{ll} -\text{converter:} & 0\text{ - }50\text{ °C }(32\text{ - }122\text{ °F}) \\ -\text{ with optional stainless steel housing S19-42 (IP65): } 0\text{ - }40\text{ °C }(32\text{ - }104\text{ °F}) \\ -\text{ with optional plastic housing B19-42 (IP66): } 0\text{ - }35\text{ °C }(32\text{ - }95\text{ °F}) \\ -\text{ with optional plastic housing B19-21 (IP66): } 0\text{ - }35\text{ °C }(32\text{ - }95\text{ °F}) \\ \text{temperature during transport (no direct sunlight): } -20\text{ - }70\text{ °C }(\text{ -}4\text{ - }158\text{ °F}) \\ \end{array} $		

Data given are subject to changes without prior notice.

156/556 - Accessories:




B19-21

Wall mount housing (IP66) Material: Plastic (ABS) A: 287 mm (11.3 in.) B: 202 mm (8.2 in.) C: 147 mm (5.8 in.) D: 237 mm (9.4 in.)



W19

Mounting assembly for wall mounting
Material: Stainless steel
A: 200 mm (7.8 in.)
B: 100 mm (3.9 in.)
C: 90 mm (3.5 in.)



B19-42

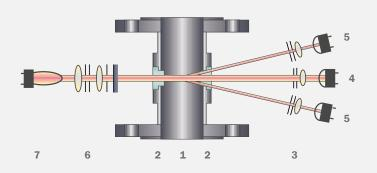
Wall mount housing (IP66) Material: Plastic (ABS) A: 287 mm (11.3 in.) B: 353 mm (13.9 in.) C: 147 mm (5.8 in.) D: 237 mm (9.4 in.)



S19-42

Wall mount housing (IP65)
Material: Stainless steel 1.4301/SS304
A: 301 mm (11.9 in.)
B: 340 mm (13.4 in.)
C: 237 mm (9.4 in.)

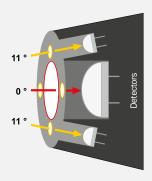
06 Turbidity Sensor TF56-N



Model TF56-N

Dual Channel Scattered Light (11°)

- 1 Sensor body
- 2 Windows
- 3 Focusing optics
- 4 Detector 0° (Abs.)
- 5 Four 11° detectors
- 6 Optics module7 Lamp module



Model TF56-N is a precision turbidity sensor for use in various industries. The sensor is designed for inline operation and provides accurate concentration measurements with remarkable repeatability, linearity and resolution.

Modular construction of the sensor offers maximum flexibility in adapting to various process needs. Options include electro-polished sensor bodies, chemical resistant materials, (sapphire windows, titanium, Hastelloy, etc.) and high temperature or high pressure versions.

TF56-N (Scattered Light / Turbidity)

Light scattered from particles (trace suspended solids, immiscible liquids or gas bubbles) in the medium is detected by four hermetically sealed silicon photodiodes at an angle of 11°. At the same time, the unscattered light is detected by a reference photodiode.

This unique dual channel design compensates for disturbances of the carrier medium. The sensor can be calibrated in ppm (DE), EBC or FTU and measures extremely low particle sizes and concentrations.

Special optical windows are made from a single crystal sapphire, providing superior resistance to all abrasive and corrosive media. With the appropriate choice of sensor bodies and a broad variety of line sizes available, the TF56 can be easily adapted to the process.

Typical Applications:

- Filter control
- Heat exchanger leak detection
- Lauter tun in brewery
- Liquid sugar clarity

See our various product and application brochures for further details

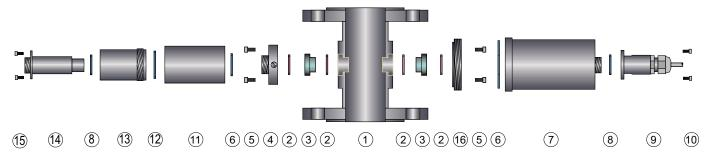




Turbidity Sensor TF56-N ■ 07

Technical Data	TF56-N (Turbidity)			
Measurement				
Measurement principle	2- Channel Scattering of light (11°)			
Measurement wavelength	730 nm - 970 nm			
Detectors	1 silicon photodiode (hermetically sealed) (Abs.) 4 silicon photodiodes (hermetically sealed) (11°)			
Measuring range	any measuring range between 0 - 25 to 500 ppm (DE) 0 - 10 to 200 FTU 0 - 2.5 to 50 EBC			
Optical path length	40 mm standard (50 - 60 mm with reduced accuracy)			
Calibration	basic calibration 11°: in ppm (DE) / FTU / EBC			
Light source	special incandescent tungsten lamp 5.0 V DC, 970 mA typical life span: 3 to 5 years (25,000 to 40,000 hours)			
Resolution	< ± 0.5 % of respective measuring range			
Repeatability	< ± 1 % of respective measuring range			
Linearity	< ± 2 % of respective measuring range (specific to application)			
Protection	all optical parts have an IP rating of IP65 or higher			
	Sensor body			
Material	Stainless steel 1.4435 (SS 316L), 1.4539, 1.4571 (SS 316Ti), 1.4462, Titanium 3.7035 (Grade 2), Hastelloy 2.4602 (C22), Plastic TFM4215, PVC, others on request			
Line size	1/8 in. to 6 in. (DN 6 to DN 150), others on request			
Process connection	Flanges (ASME, DIN, JIS), Clamps (TC, ISO, DIN), Female Threads (NPT, DIN), Sanitary Threads (DIN 11851), Tube Ends (DIN, ISO, OD), Varivent, others on request			
Process pressure	10 mbar to 100 bar (0.15 psi to 1450 psi) - higher on request depending on process connection, materials and design			
Windows	1-Pyrex®, 2-Sapphire, 3-Sapphire Biotech			
Window gaskets	Silicone (FDA), Viton® (FDA), EPDM (FDA / USP Class VI), Kalrez® 4079, others on request			
	Temperature ratings			
Process temperature	permanent: 0 - 100 °C (32 - 212 °F) / peak 15 min/day: 0 - 120 °C (32 - 248 °F)			
Process temperature OPTION HT	permanent: -20 - 190 °C (-4 - 374 °F) / peak 15 min/day: -20 - 210 °C (-4 - 410 °F)			
Ambient temperature	operation: 0 - 40 °C (32 - 104 °F) operation: -20 - 40 °C (-4 - 104 °F) with option HT transport: -20 - 70 °C (-4 - 158 °F)			

Pressure and temperature ratings specified herein may be subject to limitations - see instruction manual. The appropriate choice of material for all wetted parts is the sole responsibility of the user. Data given are subject to changes without prior notice.

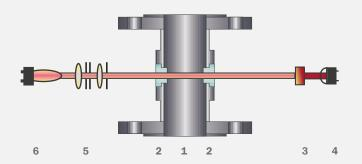


Description TF56-N:

- 1 Sensor body 1/8 in. to 6 in. (DN 6 to DN 150)
- 2 O-ring (EPDM, Viton®, Kalrez® etc.)
- 3 Window (Sapphire, Pyrex®)
- 4 Window ring M24 (1.4571 / 316 Ti)
- 5 8 Screws with washer
- 6 O-ring (Viton®)
- 7 Detector module TF56
- 8 O-ring (Viton®)

- 9 SS-plug protection (1.4571 / 316 Ti)
- 10 4 Screws (M3 x 6)
- 11 Optics module TF56
- 12 O-ring 31,47 x 1,78 mm
- 13 Optical housing OH06 (1.4571 / 316 Ti)
- 14 Lamp module TF56
- 15 4 Screws (M3 x 6)
- 16 Window ring M58 (1.4571 / 316 Ti)

08 VIS/NIR Absorption Sensor AF56



Model AF56

Single Channel Absorption

- 1 Sensor body
- 2 Windows
- 3 Filter
- 4 Measurement detector
- 5 Optics module
- 6 Lamp module

Model AF56-N is a precision turbidity detector and the model AF56-F is a precision color detector for use in various industries. The sensors are designed for inline operation and provide accurate concentration measurements with remarkable repeatability, linearity and resolution.

Modular construction of the sensors offers maximum flexibility in adapting to various process needs. Options include electro-polished sensor bodies, chemical resistant materials (sapphire windows, titanium, Hastelloy, etc.) and high pressure versions.

A special tungsten lamp produces a constant light beam that passes through the process medium. The attenuation of the light intensity, caused by absorption and/or scattering by dissolved and undissolved substances, is detected by a sealed silicon photodiode.

AF56-N (NIR-Absorption / Turbidity)

The AF56-N uses light from 730 - 970 nm (NIR) to measure solids concentration independent from color or color changes. Depending on the optical path length, measuring ranges from g/I to ppm are possible.

AF56-F (VIS-Absorption/Color)

The AF56-F is used to measure color or color changes at a specific wavelength in the visible range (430 nm). A loss of light as a result of an increase in color depth is precisely detected.

OPL

Special optical windows are made from a single crystal sapphire, providing superior resistance to all abrasive and corrosive media. With the appropriate choice of sensor bodies and windows in various lengths, the optimum OPL (optical path length = distance between the windows) can be achieved to meet the measurement requirements, i.e., low/high measuring ranges at highest resolution.

Typical Applications:

- Lauter tun in brewery (AF56-N)
- Milk/water phase separation (AF56-N)
- Beer/yeast phase separation (AF56-N)
- Beer/water phase separation (AF56-F)
- Outlet/inlet separator control (AF56-N)

See our various product and application brochures for further details





VIS/NIR Absorption Sensor AF56 I 09

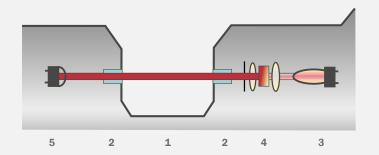
Technical Data	AF56-N (Turbidity)	AF56-F (Color)		
Measurement				
Measurement principle	1- Channel Absorption of light			
Measurement wavelength	730 nm - 970 nm	430 nm		
Detector	1 silicon photodiode (hermetically sealed)			
Measuring range	any measuring range between 0 - 0.5 to 4 CU	any measuring range between 0 - 0.5 to 2 CU		
Optical path length	1 - 200 mm			
Calibration	Abs.: CU (concentration units) application specific calibration			
Light source	special incandescent tungsten lamp 5.0 V DC, 970 mA typical life span: 3 to 5 years (25,000 to 40,000 hours)			
Resolution	< ± 0.5 % of respective measuring range			
Repeatability	< ± 1 % of respective measuring range			
Linearity	< ± 2 % of respective measuring range (specific to application)			
Protection	all optical parts have an IP rating of IP65 or higher			
Sensor body				
Material	Stainless steel 1.4435 (SS 316L), 1.4539, 1.4571 (SS 316Ti), 1.4462, Titanium 3.7035 (Grade 2), Hastelloy 2.4602 (C22), Plastic TFM4215, PVC, others on request			
Line size	1/8 in. to 6 in. (DN 6 to DN 150), others on request			
Process connection	Flanges (ASME, DIN, JIS), Clamps (TC, ISO, DIN), Female Threads (NPT, DIN), Sanitary Threads (DIN 11851), Tube Ends (DIN, ISO, OD), Varivent, others on request			
Process pressure	10 mbar to 100 bar (0.15 psi to 1450 psi) - higher on request depending on process connection, materials and design			
Windows	1-Pyrex®, 2-Sapphire, 3-Sapphire Biotech			
Window gaskets	Silicone (FDA), Viton® (FDA), EPDM (FDA / USP Class VI), Kalrez® 4079, others on request			
Temperature ratings				
Process temperature	permanent: 0 - 100 °C (32 - 212 °F) / peak 15 min/day: 0 - 120 °C (32 - 248 °F)			
Process temperature OPTION SF	permanent: 0 - 60 °C (32 - 140 °F) / peak 15 min/day: 0 - 80 °C (32 - 176 °F)			
Ambient temperature	operation: 0 - 40 °C (32 - 104 °F) transport: -20 - 70 °C (-4 - 158 °F)			

Pressure and temperature ratings specified herein may be subject to limitations - see instruction manual. The appropriate choice of material for all wetted parts is the sole responsibility of the user. Data given are subject to changes without prior notice.



Windows available in different lengths for OPL (optical path length) adjustment.

10 VIS/NIR Probe Sensor AS56



Model AS56

Single Channel Absorption

- 1 OPL
- Windows
- 3 Lamp module
- 4 Optics modules (incl. filter)
- 5 Detector module

No window gaskets used

Models AS56 are precision sensors measuring turbidity (AS56-N) or color (AS56-F) for use in various industries. The sensors are designed for inline operation and provide accurate concentration measurements with remarkable repeatability, linearity and resolution.

AS56

The AS56, based on the same design as the AS16 has wetted parts made from electro-polished stainless steel and a seal-less window construction. It is typically used in food and beverage applications to allow cost-effective measurements (e.g., phase separation).

NIR-Absorption (Turbidity) VIS-Absorption (Color)

A special tungsten lamp produces a constant light beam that passes through the process medium. The attenuation of the light intensity, caused by absorption and/or scattering by dissolved and undissolved substances, is detected by a sealed

silicon photodiode. AS56-N uses light from 730 - 970 nm to measure solids concentration independent from color or color changes (e.g., yeast concentration in beer during tank draining).

AS56-F uses a specific wavelength of 430 nm in the visible spectrum to measure color in liquids with little or no turbidity (e.g., beer in water during phase change).

OPL


resolution.

Special optical windows are made from a single crystal sapphire, providing superior resistance to all abrasive and corrosive media. optek superior manufacturing techniques allow mounting the windows without gaskets or glue for a lifetime without maintenance. The appropriate choice of the optimum OPL (optical path length = distance between the windows) supports all measurement requirements, i.e., low/ high measuring ranges at highest

Typical Applications:

- Milk/water phase separation (AS56-N)
- Beer/yeast phase separation (AS56-N)
- Beer/water phase separation (AS56-F)
- Inlet separator control (AS56-N)

See our various product and application brochures for further details



optek AS56 Single Channel Absorption Probe



Single Channel Absorption Probe



VIS/NIR Probe Sensors AS56 111

Technical Data	AS56-N (Turbidity)	AS56-F (Color)		
Measurement				
Measurement principle	1-Channel Absorption of light	1-Channel Absorption of light		
Detector	1 silicon photodiode (hermetically sealed)	1 silicon photodiode (hermetically sealed)		
Measurement wavelength	730 - 970 nm	430 nm		
Measuring range	any measuring range between 0 - 0.5 to 4 0	CU any measuring range between 0 - 0.5 to 1.5 CU		
Optical path length	5 or 10 mm	5 or 10 mm		
Calibration	CU (concentration units) application specific calibration	CU (concentration units) application specific calibration		
Light source	special incandescent tungsten lamp 5.0 V DC, 450 mA typical life span: 3 to 5 years (25,000 to 40,000 hours)			
Resolution	$<\pm$ 0.5 % of respective measuring range	< ± 0.5 % of respective measuring range		
Repeatability	< ± 1.0 % of respective measuring range			
Linearity	$<\pm2$ % of respective measuring range (s	$<\pm2\%$ of respective measuring range (specific to application)		
Protection	all optical parts have an IP rating of IP65 or	all optical parts have an IP rating of IP65 or higher		
	Process adap	tion		
Material	wetted parts: stainless steel 1.4435 (SS 316 L) surface: electro-polished Ra < 0.8 μ m housing: stainless steel 1.4571 (SS 316 Ti)			
Port connection	thread G1-1/4 in., ISO 228/1 for port AS25 (similar Ingold-port) diameter: 25 mm (D= 25 H7) O-ring groove for 30 mm and for 60 mm port length			
Port gasket	O-ring 18,64 x 3,53 mm EPDM (FDA / USP Class VI)			
Insertion depth	35 mm (1.38 in.) + OPL at a port length of 60 mm (2.36 in.)			
Process pressure	10 mbar to 10 bar (0.15 psi to 145 psi)			
Windows	sapphire (seal-less)			
Window gaskets	n/a	n/a		
Installation accessories	weld-in ports, Varivent adapter (50.00), clamp adapter (1.5 and 2.0 in.)			
	Temperature ra	tings		
Process temperature				
Ambient temperature	operation: 0 - 40 °C (32 - 104 °F) transport: -20 - 70 °C (-4 - 158 °F)			

Pressure and temperature ratings specified herein may be subject to limitations - see instruction manual. The appropriate choice of material for all wetted parts is the sole responsibility of the user. Data given are subject to changes without prior notice.

AS56 Probe Accessories:







Varivent adapter

Weld-in port 15°

Weld-in port 0°







Germany

optek-Danulat GmbH Emscherbruchallee 2 45356 Essen / Germany Phone: +49 201 63409 0 E-Mail: info@optek.de



USA

optek-Danulat Inc.
N118 W18748 Bunsen Drive
Germantown WI 53022 / USA
Phone: +1 262 437 3600
Toll free call: +1 800 371 4288
Fax: +1 262 437 3699
E-Mail: info@optek.com



Singapore

optek-Danulat Pte. Ltd. 25 Int'l Business Park #02-09 German Centre Singapore 609916 Phone: +65 6562 8292 Fax: +65 6562 8293 E-Mail: info@optek.com.sg



optek-Danulat Shanghai Co., Ltd. Room 718 Building 1 No.88 Keyuan Road Pudong Zhangjiang Shanghai, China 201203 Phone: +86 21 2898 6326 Fax: +86 21 2898 6325

E-Mail: info@optek-danulat.com.cn

中国

- □ 优培德在线测量设备(上海) 有限公司 上海张江科苑路88 号德国中心718 室 邮编:201203 电话:+86-21-28986326

传真:+86-21-28986325 E-Mail: info@optek-danulat.com.cn

Please visit our website for contact details of our local distributors in other countries. **www.optek.com**